

# GEORGIA GRADE 5 WRITING ASSESSMENT

# **Interpretive Guide**



2009

Georgia Department of Education Kathy Cox, State Superintendent of Schools April 2009 • Page 1 of 24 All Rights Reserved.

Georgia Department of Education Kathy Cox, State Superintendent of Schools April 2009 • Page 2 of 24 All Rights Reserved.

# TABLE OF CONTENTS

# Page No.

INTRODUCTION
SCORING PROCEDURES AND TYPES OF SCORES
Nature of the Scoring System
Analytic and Holistic Scoring
Domain Score Scale
How Scores are Derived
Scale Scores
Non-Scorable Responses
Conditional Administrations
Invalidations
Performance Level Descriptions
Domain Scores
Domain Descriptions and Components 10
INDIVIDUAL STUDENT REPORTS 11
SUMMARY REPORTS
SAMPLE REPORT FORMS
Student Label
Student Score Report
Domain Descriptive Statement
Achievement Roster
Does Not Meet Roster
Conditional Administration Roster
School/System Content Summary
School/System Population Summary 24

Georgia Department of Education Kathy Cox, State Superintendent of Schools April 2009 • Page 4 of 24 All Rights Reserved.

#### **INTRODUCTION**

Georgia's performance-based writing assessments are administered to students in grades three, five, eight, and eleven. Student writing samples are evaluated on an analytic scoring system in all grades to provide diagnostic feedback to teachers, students, and parents about individual performance. The writing assessments provide information to students about their writing performance and areas of strength and challenge. This information is useful for instruction and preparation for future writing assessments.

Georgia law (O.C.G.A., Section 20-2-281) requires that writing assessments be administered to students in grades three, five, eight, and eleven. The State Writing Assessment Core Development and Advisory Committees assisted the Georgia Department of Education (GaDOE) in developing the writing component of the student assessment program. The committees were composed of educators with expertise in the instruction of writing skills and writing assessments. There were eight committees—a Core Development and Advisory Committee for each grade level (3, 5, 8, and 11). The goal of the Writing Assessment Core Development and Advisory Committees and GaDOE is to create developmentally appropriate assessment procedures to enhance statewide instruction in the language arts. Statewide writing assessments serve the purpose of improving writing and writing instruction.

# SCORING PROCEDURES AND TYPES OF SCORES

The Grade 5 Writing Assessment consists of an evaluation of the student's response to an assigned prompt. The prompt may be persuasive, informational, or narrative. Prompts are spiraled at the classroom level. Students do not have a choice of topics. Topic development, support, and organizational strategies are determined by the genre of writing. The type of writing determines the tone that is appropriate for the paper.

An individual writing report is prepared for each student, and results are summarized for each school and system. The results are designed to inform students, parents, teachers, and school administrators of the extent to which students are able to demonstrate effective writing skills and to suggest areas of instruction where improvement could be made. The various reports are described in this <u>Interpretive Guide</u>.

#### Nature of the Scoring System

Each student composition is scored by multiple raters who independently rate the composition on four qualities of effective writing. These qualities, or domains, of effective writing should be present in a composition regardless of the topic on which it is written. The domains are Ideas, Organization, Style, and Conventions. Please note: a component is a feature of writing within a particular domain. For example, "controlling idea" is a component of the Ideas domain (See descriptive statements for each domain on pages 16-19).

Georgia Department of Education Kathy Cox, State Superintendent of Schools April 2009 • Page 5 of 24 All Rights Reserved.

#### Analytic and Holistic Scoring

The scoring system is analytic. Analytic scoring simply means that more than one feature (domain) of a paper is evaluated. Each domain itself is scored holistically. The score assigned indicates the test rater's overall impression of the writer's command of the components, using predetermined scoring criteria contained in the scoring guidelines for each domain. Holistic scoring requires balancing a writer's strengths and areas of challenge across the various components.

#### The Domain Score Scale

The score scale is a five-point scale. Each one of the domains of effective writing is evaluated separately and assigned a score of "1" (lowest), "2," "3," "4," or "5" (highest). The scale is a continuum representing a range of quality. Each score point on the continuum is defined by domain-specific scoring guidelines.

#### How Scores Are Derived

Each student composition is scored in four domains (Ideas, Organization, Style, and Conventions) by two raters. Scores in each domain range from 1 to 5 (5 being the highest score). The total weighted scores range from 10 (1s in all four domains) to 50 (5s in all four domains). Weighting simply means that the sum of the scores assigned by the two raters is multiplied by the weight (or importance) assigned to a domain by the Grade 5 Writing Advisory Committee.

Scoring Domain	Domain Weight
Ideas	2 x the sum of raters' scores
Organization	1 x the sum of raters' scores
Style	1 x the sum of raters' scores
Conventions	1 x the sum of raters' scores

		Domain	Ratings		D
	Ideas (x 2)	Org. (x 1)	Style (x 1)	Conv. (x 1)	Raw Score
Rater 1	(1 x 2) = 2	1	1	1	10
Rater 2	(1 x 2) = 2	1	1	1	
Rater 1	(2 x 2) = 4	2	3	3	25
Rater 2	(2 x 2) = 4	3	3	3	
Rater 1	(3 x 2) = 6	3	3	3	30
Rater 2	(3 x 2) = 6	3	3	3	
Rater 1	(5 x 2) = 10	4	4	3	41
Rater 2	(4 x 2) = 8	4	4	4	
Rater 1	(5 x 2) = 10	5	5	5	50
Rater 2	(5 x 2) = 10	5	5	5	

The following table provides sample domain ratings and raw scores. Please note that the Ideas score is multiplied by 2, the weight assigned to that domain.

A paper can receive any raw score from 10 to 50. The raw score is then converted to a scale score between 100 and 350. *Please note: scale scores, not raw scores, are reported.* 

#### Scale Scores

The scale score range for the Georgia Grade 5 Writing Assessment is 100 to 350. Scale scores are used so that the scores from one edition of the writing assessment may be equated to, or have the same meaning as, scores from other editions of the assessment. By converting raw scores to scale scores, adjustments may be made for any small differences between the various assessment editions of the Grade 5 Writing Assessment. A scale score of <u>200</u> or higher is required to meet the standard, and a scale score of <u>250</u> or higher is required to exceed the standard.

Georgia Department of Education Kathy Cox, State Superintendent of Schools April 2009 • Page 7 of 24 All Rights Reserved.

#### Non-Scorable Responses

Occasionally a student paper cannot be rated. In such cases, the reason for not rating the paper is noted on the Student Score Report/Achievement Rosters, and the numbers of such papers are shown on the School and System Content Summary Reports. The categories of non-scorable papers are shown below:

- Blank: The paper contains no student writing.
- Copied: Copied from a published source or another student's writing.
- **Illegible:** Not enough words in the paper are recognizable to be used as a basis for determining what other words are.
- **Incomprehensible:** The paper contains few recognizable English words, or it may contain recognizable English words arranged in such a way that no meaning is conveyed.
- Text Too Limited To Score: Lack of enough text to score the student's writing.
- Non-English: The paper is written in a language other than English.
- Nonparticipation: Student did not attempt to write.
- **Off-Task:** Complete or major portion of the response consists of poetry, rap, and/or musical lyrics.
- **Off-Topic:** Student did not follow directives for the assigned task.
- Offensive: Language was inappropriate.
- **Invalidated:** Student's writing paper was not scored due to extenuating circumstances (i.e., cheating, etc.).

#### **Conditional Administrations**

Any accommodations not listed in the <u>Student Assessment Handbook</u> will be considered conditional unless prior approval has been received from the Assessment Research and Development Division. If accommodations provided result in a conditional administration, it will be so noted on the Student Score Report, the Student Label, and the Achievement Roster. Students who received accommodations that resulted in a conditional administration will appear on the Conditional Administration Roster.

A test score resulting from a conditional administration must be interpreted in light of the specific accommodation(s) provided to the student during testing, because conditional accommodations are more expansive than standard accommodations and may encroach on the knowledge and skills targeted by the assessment. Discussions with parents and students should focus on the fact that the student obtained his or her 5th Grade Writing score with conditional accommodation(s), and that it is not clear how his or her performance would be affected if such conditional accommodation(s) were removed.

#### Invalidations

A testing irregularity, such as the use of unapproved accommodations, may result in a student's paper being invalidated. Invalidated responses are so noted on the Student Score Report, the Student Label, and the Achievement Rosters. The number of invalidated responses is also reported on the School/System Content Summary and the School/System Student Population Summary.

Georgia Department of Education Kathy Cox, State Superintendent of Schools April 2009 • Page 8 of 24 All Rights Reserved.

#### Performance Level Descriptions

#### Does Not Meet the Standard

Writing samples that "**Do Not Meet**" the standard demonstrate limited focus on the assigned topic or genre and may lack a beginning or ending. A controlling idea may be unclear, or the controlling idea may not address the assigned genre. Development is minimal, and supporting ideas are listed rather than developed. Ideas may not be grouped appropriately, and transitions may be lacking. The writing shows little awareness of audience or reader concerns. Word choice and sentences are simple and/or repetitive. The writer's voice is inconsistent or not apparent. Frequent errors in sentence formation, usage, and mechanics may interfere with or obscure meaning. Demonstration of competence may be limited by the brevity of the response. **The scale score range is 100-199 for "Does Not Meet the Standard."** 

#### Meets the Standard

Writing samples that "**Meet**" the standard are generally focused on the assigned topic and genre and have a clear beginning, middle, and ending. Narrative compositions have a clear plot and some development of characters. Informational compositions have a controlling idea that explains or describes the assigned topic. Persuasive compositions have a clear position on the assigned topic. Supporting ideas are relevant and developed with some examples and details, but some parts of the paper may be more developed than others. Supporting ideas are presented in a generally clear sequence. Related ideas are grouped together and connected with some transitions. Word choice is generally engaging, and there is some variation in sentence length and structure. The writer's voice is clear, and the writing shows awareness of the audience. Sentence formation, usage, and mechanics are generally correct, and errors do not interfere with meaning. The text is of sufficient length to demonstrate effective writing skills. **The scale score range is 200-249 for "Meets the Standard."** 

#### Exceeds the Standard

Writing samples that "Exceed" the standard are consistently focused on the assigned topic, genre, and audience, and have an effective introduction, body, and conclusion. Narrative compositions have a well developed plot and well developed characters. Informational compositions have a clear controlling idea that fully explains or describes the assigned topic. Persuasive compositions have a well developed controlling idea that establishes the validity of the writer's position. Supporting ideas are fully elaborated with specific examples and details that address reader concerns. Ideas are logically grouped and sequenced within paragraphs and across parts of the paper. Varied transitional elements are used to connect ideas. Word choice is varied and precise throughout the response, and sentences are varied in length and structure. The writer's voice is appropriate, and the writer demonstrates sustained attention to the audience in the beginning, middle, and ending. Sentence formation, usage, and mechanics are consistently correct in a variety of contexts. Errors are minor and infrequent. The text is of sufficient length to demonstrate effective writing skills in a variety of contexts. **The scale score range is 250-350 for "Exceeds the Standard."** 

#### **Domain Scores**

The Writing Score Report also describes the student's performance in four domains or aspects of writing. Two raters independently score each student paper on a scale of 1-5 in the domains of Ideas, Organization, Style, and Conventions. Domain scores are reported as the average of two raters' scores in each domain.

#### **Domain Descriptions and Components**

**Domain 1: IDEAS.** The degree to which the writer establishes a controlling idea and elaborates the main points with examples, illustrations, facts, or details that are appropriate to the assigned genre.

#### **Components**

- Controlling Idea/Focus
- Supporting Ideas

- Depth of Development
- Sense of CompletenessAwareness of Genre

- Relevance of Detail
- **Domain 2: ORGANIZATION.** The degree to which the writer=s ideas are arranged in a clear order and the overall structure of the response is consistent with the assigned genre.

#### Components

- Overall Plan
- Introduction/Body/Conclusion
- Sequence of Ideas

- Grouping of Ideas
- Genre-Specific Strategies
- Transitions

<b>Domain 3: STYLE.</b> The degree to which the wr	iter controls language to engage the reader.
<u>(</u>	Components
Word Choice	Sentence Variety
Audience Awareness	• Strategies Appropriate to the Genre
Voice	

**Domain 4: CONVENTIONS.** The degree to which the writer demonstrates control of sentence formation, usage, and mechanics. *Note: In general, sentence formation and usage are weighted more heavily than mechanics in determining the overall conventions score.* 

Sentence Formation Components: Mechanics Usage Elements: • internal punctuation correctness subject-verb agreement • clarity of meaning standard word forms spelling • simple, complex, and paragraph breaks possessives • compound sentences • capitalization contractions • end punctuation pronoun-antecedent agreement

See pages 16 - 19 for descriptive statements that define the score points for each domain.

Georgia Department of Education Kathy Cox, State Superintendent of Schools April 2009 • Page 10 of 24 All Rights Reserved.

#### INDIVIDUAL STUDENT REPORTS

#### **Student Label**

One label is provided for each student tested. The label is to be placed in the student's cumulative school record. It contains the performance level, total scale score, and domain scores. Domain scores are reported as the mean (or average) of two raters' scores. A sample label and interpretive key are on page 13.

#### Writing Student Score Report

Two originals of the Writing Student Score Report are provided (see sample on page 14): one is a student/parent copy which must be provided to the student's parent(s) or guardian, preferably after the results are reviewed with the student in a counselor or teacher conference; one copy is for instructional use by the student's teacher(s).

The Writing Student Score Report describes the student's total test performance and performance level. It also describes the domain scores with written narrative. The domain score is reported as the mean (or average) of two raters' scores. A complete list of descriptive statements for score points 1-5 in each domain appears on pages 16-19. If a student's paper cannot be rated (e.g., because of illegible handwriting or not being written on the assigned topic), no scores are reported. In this case, there is a statement in the top box signifying the reason the paper cannot be scored. The back page of the Student Score Report contains detailed information about the score report and the four domains of writing (see sample on page 15).

#### Writing Test Achievement Roster

Two copies of the Writing Test Achievement Rosters are provided (see sample on page 20). Rosters contain the names of all students tested, including students who participated in a conditional administration. For each student, the roster displays the total writing score, the performance level, and domain performance. Student ID numbers and state required codes (SRC) are shown as coded on the student's Answer Document.

#### Writing Test Does Not Meet Roster

This roster lists students who did not meet the standard for the Georgia Grade 5 Writing Assessment (see sample on page 21). Students who had non-scorable papers are also listed. This roster may be used to determine which students need remedial instruction in writing. In addition to student names, the roster contains student ID numbers, scale scores, and domain performance. If a student's paper was non-scorable, "NS" appears in the scale score column. **Students who took the Georgia Grade 5 Writing Assessment with accommodations that resulted in a conditional administration are not listed on this roster.** 

#### Writing Test Conditional Administration Roster

This roster lists students who took the Georgia Grade 5 Writing Assessment with accommodations that resulted in a conditional administration of the test (see sample on page 22). For each student, the roster displays a scale score with the letters "CA" to indicate a conditional administration. The roster also indicates domain performance.

Georgia Department of Education Kathy Cox, State Superintendent of Schools April 2009 • Page 11 of 24 All Rights Reserved. Student ID numbers and state required codes (SRC) are shown as coded on the student's Answer Document.

# SUMMARY REPORTS

#### Writing Test System Content Summary

A summary of student scores is provided (two copies) for each system where testing was conducted (see sample on page 23). The System Content Summary contains four sections displaying the following information.

- 1. Mean scale scores for the system, RESA, and state are shown. These data are based on the scores for all students.
- 2. A Performance Summary describes the performance of all examinees with scorable papers. The percentages of students at each performance level for the system, RESA, and state are shown. An N-count (number) in each performance level is also provided for the system.
- 3. A Domain Rating Summary provides mean domain scores for all students with scorable papers, and mean domain scores for each genre assessed: persuasive, informational, and narrative. In each domain (Ideas, Organization, Style, Conventions), a student may receive a score of 1-5. The <u>Grade 5 Writing</u> <u>Assessment and Instruction Guide</u> includes definitions of the genres and sample writing topics and is available on the Georgia Department of Education website: <u>http://www.doe.k12.ga.us/ci\_testing.aspx?PageReq=CITestingWA5</u>
- 4. The number and percent of non-scorable papers in each of 10 categories are shown. The number of invalidated papers is also shown. The total number of non-scorable and invalidated papers is indicated in the bottom row of this section.

#### Writing Test School Content Summary

For each school, a summary report is provided which is identical in format to the system report (see sample on page 23). Three copies of this report are provided (two for the school and one for the system).

#### **System Student Population Summary**

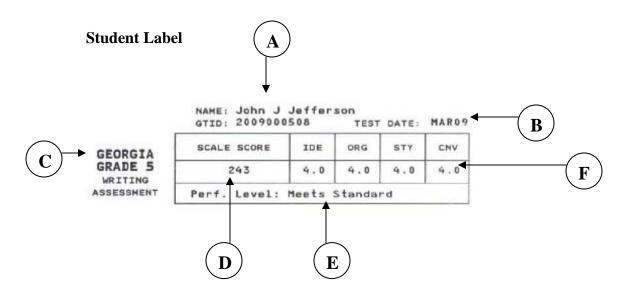
The population summary (see sample on page 24) indicates performance for various groups of students. For each group, the number of students tested (under standard and conditional administrations) and mean scale scores are reported. Performance level percentages are also included for the system and state.

#### **School Student Population Summary**

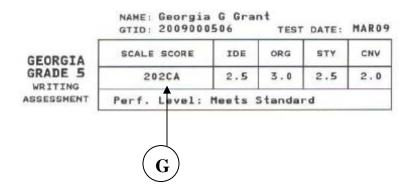
For each school, a population summary is provided which is identical in format to the system report (see sample on page 24). The population summary indicates performance for various groups of students. For each group, the number of students tested (under standard and conditional administrations) and mean scale scores are reported. Performance level percentages are also included for the school and system.

Georgia Department of Education Kathy Cox, State Superintendent of Schools April 2009 • Page 12 of 24 All Rights Reserved.

#### SAMPLE REPORT FORMS



#### **Student Label (Conditional Administration)**



#### Key:

- A. Student's name and GTID as they appear on the Answer Document
- **B.** Date of testing
- C. Name of Assessment
- **D.** Scale Score
- E. Performance Level
- **F.** Domain Scores (average of the scores assigned by two raters)
- G. CA indicates a Conditional Administration

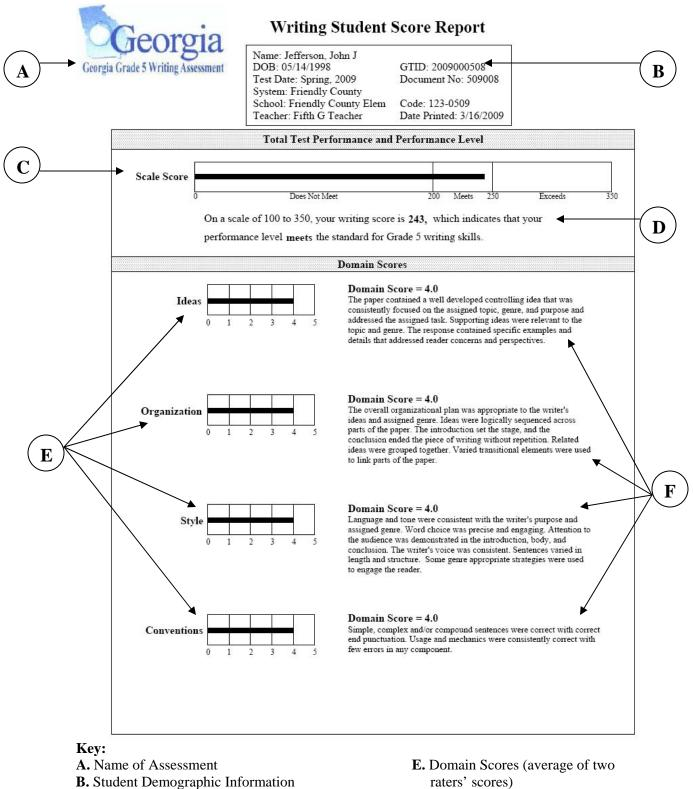
Georgia Department of Education Kathy Cox, State Superintendent of Schools April 2009 • Page 13 of 24 All Rights Reserved.

#### Writing Student Score Report (Front)

C. Scale Score and Performance Level

**D.** Description of Performance (if the paper

was non-scorable, it will be so noted here)



**F.** Description of Domain Performance

Georgia Department of Education Kathy Cox, State Superintendent of Schools April 2009 • Page 14 of 24 All Rights Reserved.

#### **Student Score Report (Back)**

Georgia law requires that writing assessments be administered to students in Grade Five. Student writing samples are evaluated on an analytic scoring system to provide diagnostic feedback to teachers, students, and parents about individual performance.

#### **Understanding the Student Score Report**

The Student Score Report provides two types of information. Overall performance is reported as a scale score ranging from approximately 100 to 350 and as a performance level. Scale scores are related to performance levels as follows: below 200–Does Not Meet the Standard, 200-249–Meets the Standard, 250 and above–Exceeds the Standard. This information appears in the top section of the report, which is labeled "Total Test Performance level. The Student Score Report also describes the student's performance in four domains or aspects of writing. Two independent raters score each student on a scale of 1-5 in the domains of Ideas, Organization, Style, and Conventions. The final domain score is the average of the two ratings.

#### Four Domains of Writing

**Domain 1: IDEAS.** The degree to which the writer establishes a controlling idea and elaborates the main points with examples, illustrations, facts, or details that are appropriate to the assigned genre.

#### **Components**

Controlling Idea/Focus	• Depth of Development
Supporting Ideas	Sense of Completeness
Relevance of Detail	Awareness of Genre

**Domain 2: ORGANIZATION.** The degree to which the writer=s ideas are arranged in a clear order and the overall structure of the response is consistent with the assigned genre.

Components

• Overall Plan

• Introduction/Body/Conclusion

Sequence of Ideas

- Grouping of Ideas
- Genre-Specific Strategies

Sequence of Ideas

Transitions

Domain 3: STYLE. The degree to which the writer controls language to engage the reader.

#### **Components**

- Word Choice
  - Audience Awareness

- Sentence Variety
- Strategies Appropriate to the Genre

• Voice

**Domain 4: CONVENTIONS.** The degree to which the writer demonstrates control of sentence formation, usage, and mechanics. *Note: In general, sentence formation and usage are weighted more heavily than mechanics in determining the overall conventions score.* 

Georgia Department of Education Kathy Cox, State Superintendent of Schools April 2009 • Page 15 of 24 All Rights Reserved.

One of the following domain statements will appear on the Student Score Report below the domain score for Ideas.

# <u>Ideas</u>

# I = 4.5 or 5

The paper contained a fully developed controlling idea that was consistently focused on the assigned topic, genre, and purpose and addressed all aspects of the assigned task. Supporting ideas were relevant to the topic, genre, and audience and were fully elaborated throughout the response. The response contained specific examples and details that fully addressed reader concerns and perspectives.

# I = 3.5 or 4

The paper contained a well developed controlling idea that was consistently focused on the assigned topic, genre, and purpose and addressed the assigned task. Supporting ideas were relevant to the topic and genre. The response contained specific examples and details that addressed reader concerns and perspectives.

# I = 2.5 or 3

The paper contained a developed controlling idea with a generally consistent focus on the assigned topic and purpose and addressed the assigned task. Supporting ideas were relevant to the topic, genre, and purpose. Some parts of the paper were well developed, but other parts were only partially developed. There was sufficient information to provide a sense of completeness and address some reader concerns and perspectives.

# I = 1.5 or 2

The paper contained a minimally developed controlling idea with a limited focus on the assigned topic, genre, and purpose and addressed some aspect of the assigned task. Supporting ideas were general, and/or undeveloped. Some ideas were partially developed while others were listed. The response lacked sufficient information (due to brevity or repetition) to provide a sense of completeness. Some details were irrelevant or inappropriate to the assigned topic, audience, and genre.

#### I = 1

A controlling idea was not established although the writer may have announced a topic. There was little or no focus on the assigned topic, genre, or purpose. The majority of details were irrelevant. Development was lacking due to the brevity of the response or unclear supporting ideas.

> Georgia Department of Education Kathy Cox, State Superintendent of Schools April 2009 • Page 16 of 24 All Rights Reserved.

One of the following domain statements will appear on the Student Score Report below the domain score for Organization.

# **Organization**

# **O** = **4.5** or **5**

The overall organizational plan was appropriate to the writer's ideas and assigned genre. Ideas were logically and appropriately sequenced within paragraphs and across parts of the paper. The introduction set the stage, and the conclusion provided a sense of closure. Ideas were grouped logically. Varied and effective transitional elements were used to link all elements of the response.

# **O** = 3.5 or 4

The overall organizational plan was appropriate to the writer's ideas and assigned genre. Ideas were logically sequenced across parts of the paper. The introduction set the stage, and the conclusion ended the piece of writing without repetition. Related ideas were grouped together. Varied transitional elements were used to link parts of the paper.

# **O** = 2.5 or 3

The overall organizational plan was generally appropriate to the writer's ideas and assigned genre. There was a generally clear sequence of ideas. The introduction was appropriate, and the conclusion was clear. Related ideas were generally grouped together. Transitions were used to link parts of the paper.

# **O** = 1.5 or 2

The organizational plan was formulaic and/or inappropriate to the assigned genre. There was minimal evidence of sequencing. The paper had an ineffective introduction or conclusion. Unrelated ideas were grouped together. Transitions were formulaic, repetitive, or ineffective. Demonstration of the writer's competence was limited by the brevity of the response.

# 0 = 1

There was no evidence of an organizational plan. The sequence of ideas was unclear. The paper lacked an introduction and/or conclusion. Ideas were not arranged in a meaningful order. Transitions were lacking or inappropriate. There was insufficient writing (due to brevity or copying the prompt) to determine competence in Organization.

Georgia Department of Education Kathy Cox, State Superintendent of Schools April 2009 • Page 17 of 24 All Rights Reserved.

One of the following domain statements will appear on the Student Score Report below the domain score for Style.

# <u>Style</u>

# S = 4.5 or 5

Carefully crafted phrases and sentences created a sustained tone. Varied, precise, and engaging language was used throughout the response. Figurative or technical language was used for rhetorical effect. Sustained attention to the audience was demonstrated throughout the paper. A consistent and appropriate voice was used throughout the response. A variety of sentence lengths, structures, and beginnings were used. A variety of genre appropriate strategies engaged the reader.

# S = 3.5 or 4

Language and tone were consistent with the writer's purpose and assigned genre. Word choice was precise and engaging. Attention to the audience was demonstrated in the introduction, body, and conclusion. The writer's voice was consistent. Sentences varied in length and structure. Some genre appropriate strategies were used to engage the reader.

# S = 2.5 or 3

Language and tone were generally consistent with the writer's purpose and assigned genre. Word choice was generally engaging with lapses into simple and ordinary language. Awareness of audience was demonstrated in the introduction, body, or conclusion. The writer's voice was clear and discernible. There was some variation in sentence length and structure. The demonstration of the writer's competence was limited by the brevity of the response.

# S = 1.5 or 2

Language and tone were uneven (appropriate in some parts but not in others). Word choice was simple, ordinary and/or repetitive. Awareness of audience was limited. The writer's voice was minimal, inconsistent, or indistinct. There was little variation in sentence length and structure. Demonstration of competence was limited by the brevity of the response.

# **S** = **1**

Language and tone were flat or inappropriate to the assigned task. Word choice was inaccurate, imprecise, and/or confusing. There was little or no attention to the audience. The writer's voice was not apparent. Sentences were not varied. There was insufficient writing to determine competence in Style.

Georgia Department of Education Kathy Cox, State Superintendent of Schools April 2009 • Page 18 of 24 All Rights Reserved.

One of the following domain statements will appear on the Student Score Report below the domain score for Conventions.

# **Conventions**

# C = 4.5 or 5

Simple, compound, and complex sentences were clear and correct with correct end punctuation. Usage and mechanics were correct in a variety of contexts. Errors were infrequent in all components and did not interfere with meaning.

# C = 3.5 or 4

Simple, complex and/or compound sentences were correct with correct end punctuation. Usage and mechanics were consistently correct with few errors in any component.

# C = 2.5 or 3

Simple sentences were generally correct with generally correct end punctuation. There were some errors in complex and compound sentences. Usage and mechanics were generally correct with some errors. Few errors interfered with meaning.

# C = 1.5 or 2

Minimal control was demonstrated in sentence formation, usage, and mechanics. Sentence structure was awkward, and end punctuation was missing or incorrect. There were frequent errors in usage and mechanics which interfered with meaning. Demonstration of competence was limited by the brevity of the response.

# C = 1

There were frequent sentence fragments, run-ons, and/or incorrect sentences. End punctuation was incorrect or lacking. There were frequent and severe errors in usage and/or mechanics. Errors interfered with or obscured meaning. There was insufficient writing (due to brevity or copying the prompt) to determine competence in Conventions.

Georgia Department of Education Kathy Cox, State Superintendent of Schools April 2009 • Page 19 of 24 All Rights Reserved.

# Writing Test Achievement Roster

Student Name	Test Date: Sprin	Prima SRC		Perf.	Scale Score	Dor	nain P	erform STY	
Adams, Ashley A	20090005	and the second second	1/14/98	DNM	100	1.0	1.0	1.0	1.
Buchanan, Benjamin			10/14/97	DNM	152	1.5	1.0	1.5	1.
Cleveland, Charles			3/10/98	DNM	195	2.5	2.5	2.0	2.0
Eisenhower, Emily E			7/04/97	CA	196CA		2.0	2.5	2.0
Fillmore, Frank F	20090005		5/03/98	M	200	2.5	2.5	2.5	2.0
Grant, Georgia G	20090005		6/17/97	CA	202CA		3.0	2.5	2.0
Harrison, Heather H	20090005		2/24/97	М	224	3.5	3.5	3.5	3.0
Jefferson, John J	20090005	0 80	5/14/98	M	243	4.0	4.0	4.0	4.(
Kennedy, Kathy K	20090005	0 90	4/08/98	EXC	250	4.5	4.0	4.5	3.5
Lincoln, Luke L	20090005	10 0	8/06/98	EXC	303	5.0	4.0	5.0	5.0
Madison, Mary M	20090005	11 0	5/05/98	EXC	350	5.0	5.0	5.0	5.0
Nixson, Noah N	20090005	12 8	12/21/96	Not	Scora	ble-l	Blank.	•	
Polk, Paul P	20090005	13 4	12/08/97	Not	Scora	ble-0	Off To	opic	
Roosevelt, Rachel R	20090005	14 0	10/24/97	Not	Scora	ble-1	Inval	idated	l I

#### Key:

- A. School and System Information
- **B.** Date Tested
- C. Student Names
- **D.** SRC as coded on answer document
- **E.** Performance Levels and Scale Scores
  - DNM = Does Not Meet the Standard (100-199)
  - M = Meets the Standard (200-249)
  - EXC = Exceeds the Standard (250-350)
  - CA = Conditional Administration

#### **F.** Domain Scores

- IDE = Ideas
- ORG = Organization
- STY = Style
- CNV = Conventions
- **G.** Non-Scorable category

# Writing Test Does Not Meet the Standard Roster

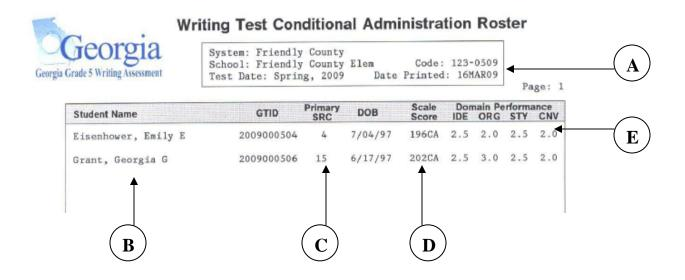
Georgia orgia Grade 5 Writing Assessment	System: Friendly School: Friendly Test Date: Spring	Count	g Elem	Code: Printed		-0509 (AR09		ige: 1
Student Name	GTID	Primary SRC	DOB	Scale Score		nain Pe ORG		
Adams, Ashley A	2009000501	8	1/14/98	100	1.0	1.0	1.0	1.0
Buchanan, Benjamin B	2009000502	0	10/14/97	152	1.5	1.0	1.5	1.5
Cleveland, Charles C	2009000503	0	3/10/98	195	2.5	2.5	2.0	2.0
Nixson, Noah N	2009000512	8	12/21/96	NS -	Blank	c		
Polk, Paul P	2009000513	4	12/08/97	NS -	Off 1	lopic		
Roosevelt, Rachel R	2009000514	0	10/24/97	NS -	Inval	lidate	bd	

# Writing Test Doos Not Most Poster

#### Key:

- A. School/System Information and date tested
- **B.** Student names
- **C.** SRC as coded on answer document
- **D.** Scale Score (or NS to indicate a non-scorable response)
- E. Domain Scores (average of two raters' scores in each domain)

#### Writing Test Conditional Administration Roster



#### Key:

- A. School/System Information and date tested
- **B.** Student names
- C. SRC as coded on answer document
- **D.** Scale Score (CA indicates a conditional administration)
- E. Domain Scores (average of two raters' scores in each domain)

Georgia Department of Education Kathy Cox, State Superintendent of Schools April 2009 • Page 22 of 24 All Rights Reserved.

#### Writing Test School/System Content Summary

The School Content Summary and the System Content Summary are identical in format; therefore, only the System Content Summary is reproduced below.

ia Grade 5 Writing Assessment			Numbe	ested: Spring er Processed: er Reported:	481	•				I	Date Pri	inted: 3/1	6/2009
G	5WA			1		Dor	nain	Rating	Sum	mary			
All Students with Scorable F	apers	System	RESA	State	Mean Domain Score	All Stud with Scorabl	lents le Papers	Persu	usily c	Gen		Narra	ative
Number of Test Takers		476	5195	119140		N	Score	N	Score	N	Score	N	Score
Mean Scale Score		229	216	214									
					Ideas (2) System	476	3.4	150	3.2	155	3.3	160	3.5
Performance Summary	Boes Not	Meets	Exceeds		RESA	5195	3.1	1676	3.0	1788	3.1		3.1
r erformance summary	Meet Standard	Standard	Standard	Tetal	State	119140	3.0	38700	Z.9	41091	3.0	39349	3.1
					Organization (1)								
All Students with Scorable Papers System N	52	331	93	476	System RESA	476	3.3		3.2		3.3		3.5
System %	11%	70%	20%		State	119140				41091			
RESA N RESA %	1115	3460 67%	620 12%	5195	Style (1)								
State N	27574	78795	12771	119140	System	476	3.4	150	3.4		3.3		3.6
State %	23%	661	118		RESA	5195		1676					
					State	119140	3.0	38700	3.0	41091	3.0	39349	3.1
Nonscorable Pape			Number	Percent	Conventions (1)	476	3.3	150	3.4	166	3.3	160	3.4
rouscorable r ape	15	1	sumber	Percent	System RESA	5195	3.0						
Blank Copied			1	20%	State	119140	2.9	38700	2.9	41091	3.0	39349	2.5
Illegible			0	0%									
Incomprehensible			0	80				1					
Text Too Limited To Score Non English			2	40%	Com	positions we	ire score	ed by inde	pendent	raters on a	i scale o	f	
Nonparticipation			õ	80	I to	5 for each do	omain.	Domains a	re weig	hted in con	mputing	35	
Off Task			0	0%		score. The omain label		for each do	imain is	shown in	() besid	le	
Off Topic			2	40%	85.725	within biost							
Offensive Invalidated			0	0%		Georgia Gra	4. 6.91	delena Arris				6	
Invanuacu			2	0.5		cplanation of						tor	
Total Nonscorable and Invalidat	ed Papers		5	100%									

#### Key:

- A. Name of system reported, system code, and date of testing.
- **B.** Number of student documents processed and number reported.
- C. Mean scale scores for system, RESA, and state.
- **D.** Percentage of students at each performance level for system, RESA, and state. N-count (number) in each performance level is provided for the system.
- **E.** Domain rating summary includes mean domain scores for all students with scorable papers. Mean domain scores are reported for the system, RESA, and state.
- **F.** Number and percentage of nonscorable papers in each category, number of invalidated responses, and total number of nonscorable and invalidated papers.

# Writing Test School/System Student Population Summary

The School Student Population Summary and the System Student Population Summary are identical in format; therefore, only the System Report is reproduced below.

Georgia Georgia Grad	e 5 Writ ring, 20		sessmen	C .							
Council Country 5 Ministery & programment	stem: Fr Code: 12 ssed: 41	23	County	•							
$\frown$					De	ate I	Prin	ted:	16M	AR09	
$(\mathbf{c})$			1.160.2	Mean	F	Perf	orma	nce L	eve	1	
Student Group	1	V Tester		Scale		Syst		% State			
<u> </u>	A11	Stnd		Score				DNM			
All Students with Scorable Papers	476	461	15	229	11	70	20	23	66	11	
	422	422	0	232	8	71	21	19	70	12	
Regular Program Students	422	422	0	232	0	11		47	51	2	
SRC 13 English Language Learner	3	3	0	-	-	-	-	40	54	6	
SRC 14 Section 504 SRC 18 Migrant Certified	0	0	0	-	-		-	40	53	5	
SRC 18 Migrant Certified SRC 19 ELL Monitored	5	4	1	-	-	-	1	24	71	5	
Other Regular Program Students	411	411	0	232	7	71	22	and strends of the st	70	12	
other negeral region statenes											
All Special Education	54	39	15	206	37	57	6	57	40	3	
SRC 01 Visually Impaired	0	0	0	-	-		-	24	65	11	
SRC 02 Deafness/Hard of Hearing	0	0	0	-	-	-	-	63	34	2	
SRC 03 Deaf/Blind	0	0	0	-	-	-	-	24	76		
SRC 04 Spec Learning Disabilities	21	15	6	189	52	48	0		35	1	
SRC 05 Mild Intellectual Disability	1	0	1	-	-	-	-	91	9	0	
SRC 06 Traumatic Brain Injury	0	0	0	-	-	-	-	61 95	39 5	0	
SRC 07 Mod/Sev/Prof Intell. Dis.	0	0	0		-	-	-	63	32	.4	
SRC 08 Autism	2	0	0	-	-	-	-	44	51	5	
SRC 09 Orthopedic Impairments	22	19	3	224	18	68	14		62	7	
SRC 10 Speech/Language Disability SRC 11 Emotional/Behavioral Disorder	3	3	0		-		-	67	32	1	
SRC 12 Other Health Impairments	5	2	3	-	-	-	-	61	37	2	
SRC 15 Significant Developmental Delay	0	0	0	-	-	-	-	95	5	0	
Site 19 Significant beveropmenter berby				110005	- Hiti	11111			THE .	1111	
Gender				16713-22		1			E59.		
Female	243	236	7	234	7	68	25	17	70		
Male	233	225	8	223	15	71	14	29	63	8	
			-								
Ethnic Group				07/		12	00	10	17		
Asian	18	17	1	236	11	61 81	28	10 30	63		
Black	16	15	1	214	6	81	13	27	66	-	
Hispanic	17	17	0	210	12	02	0	27	62		
Native American	408	395	13	229	11	69	20	18	67	14	
White Multi Ethnic	17	17	13	240	6	65	29	19	68		
HUILI ELINIC	**			240							
All Accommodated	26	11	15	193	42	58	0	64	34	1	
Special Education Accommodated	24	9	15	192	46	54	0	68	31	1	
ELL Accommodated	1	1	0	-	-	-	-	55	44	1	
ELL-Monitored Accommodated	1	0	1	-	-	-	-	47		1	
Section 504 Accommodated	1	1	0	-1	-		-	45	50	5	
		Children of							4	1100	
Nonscorable Papers	5	3	2			-	7	-	T		
Invalidated Papers	0	0	0				1				
ELL Deferred For privacy and reliability	0	0	.0				4	/	-		

Key:

- A. System Information
- **B.** Student groups
- **C.** Number of students tested
- (all, standard, and conditional administrations)
- **D.** Mean scale scores

D

**E.** Percentage at each performance level for system and state

Ε

Georgia Department of Education Kathy Cox, State Superintendent of Schools April 2009 • Page 24 of 24 All Rights Reserved.